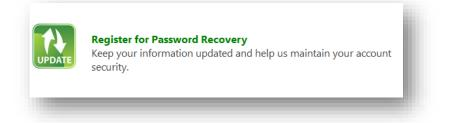
## How to Register for Password Recovery?

## 1. Open your browser

## 2. Type itservicedesk.aku.edu/

gn In	
	IT Service Portal
UPDATE	<b>Register for Password Recovery</b> Keep your information updated and help us maintain your account security.
	Password Reset Don't remember your current password or just need to refresh the existing one, we have you covered!
	<b>Unlock your Account</b> Too many bad attempts, eh? Unlock it yourself.
	<b>Create an Incident</b> Having an issue with IT equipment? Raise your request online and IT representative will reach you.
20	Frequently Asked Questions Don't want to call IT person for basic things? You are at right place!
	Contact us at it.servicedesk@aku.edu

3. Go to "Register for Password Recovery"



4. Enter your network User ID (AKU ID) and password

nter username and password for https://itservicedesk.aku.edu
OK Cancel

5. Provide Employee ID, mobile number & secondary email address where you want to receive your new password when needed

User ID	IT Service Desk
Employee ID *	
Mobile Number [e.g: +923XXXXXXXX]	
Secondary Email Address *	
Confirm Secondary Email Address *	
	Submit

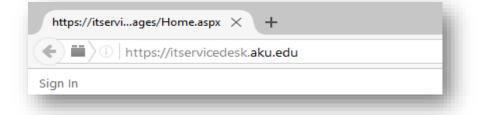
- 6. Press the **Submit** button to save the information provided. An acknowledgment email will be sent on the secondary email address provided.
- 7. Sign Out from the portal. To sign out; click on the user name at top-right of the page

IT Service Desk 🗸	ø
Sign Out	
Personalize this Page	
	_

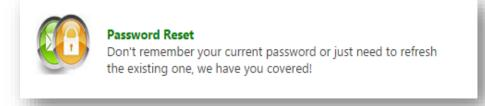
8. Close the browser window to complete the sign-out action.

## How to Recover Your Password?


- 1. Open your browser
- 2. Type itservicedesk.aku.edu/



3. Click on the Password Reset



4. Click on the retrieve Password



5. Enter your User ID [Format: aku\user.id], Employee ID & Secondary email address

Retrieve your I	Password
User ID * [e.g: aku\AKU ID]	aku\it.servicedesk
Employee ID *	
Secondary Email Address *	

6. Information will be verified against the information saved earlier and if a match, a temporary link will be sent via email onto your secondary email address

7. Click on the link received on secondary email address and you will be redirected onto a page where you can set your new password.

Account Recovery	l
Forgot Password?	I
Change your Password	1
Enter Your New Password: •	
Retype Password •	
Submit	

Password complexity requirements:

- 1. Password must be at least eight characters' long
- 2. Password should contain an uppercase, lowercase, at least one numeric value and a special character (such as punctuation mark)
- 3. Password must be different than the previously used twelve passwords and cannot be same as the username